



# SAMPLE



Read the instructions on the **ANSWER SHEET** and fill in your **NAME**, **SCHOOL** and **OTHER INFORMATION**.

Use a pencil. Do **NOT** use a coloured pencil or a pen. Rub out any mistakes completely.

You MUST record your answers on the ANSWER SHEET.

Mark only **ONE** answer for each question.

Your score will be the number of correct answers.

Marks are **NOT** deducted for incorrect answers.

Use the information provided to choose the **BEST** answer from the four possible options.

On your **ANSWER SHEET** fill in the oval that matches your answer.

STUDENT'S NAME:

DO NOT OPEN THIS BOOKLET Until Instructed.

**TECHNOLOGIES** 

DIGITAL

1. Ava created a spreadsheet in order to track her school supply expenses.

	А	В	С	D
1	Item name	No of items	Cost per item	Subtotal
2	Notebooks	4	\$1.50	\$6.00
3	Pens	3	\$1.00	\$3.00
4	Pencil case	1	\$3.00	\$3.00
5				
6			TOTAL COST	\$12.00
7				
8			Mean cost	\$1.50
			per item	

Cell D6 contains the total amount of money that Ava spent on her school supplies. What formula was used in cell D6 to calculate the TOTAL COST?

(A)	=SUM(D2:D4)	(B)	=SUM(C2:C4)	(C)	=SUM(B2:B4)	(D)	=SUM(B2:D4)
-----	-------------	-----	-------------	-----	-------------	-----	-------------

2. Rani wanted to use this photo as the background to the text in a word processing document.



Photo 1

She opened the Format Picture dialogue box.

Colors and Line	es Size La	yout Picture	Text Box Web
Crop from			
Left:	0 cm 😜	<u>T</u> op:	0 cm 🔛
<u>R</u> ight:	0 cm 😜	Bottom:	0 cm 😜
Image control			
<u>⊂</u> olor:	Automatic	~	
Brig <u>h</u> tness:	Automatic Grayscale Black&White	~	50 %
Co <u>n</u> trast:	Washout	~	50 %
Compress	1		Reset

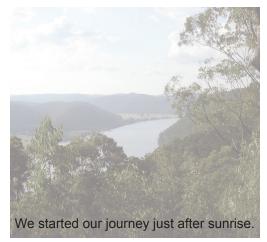
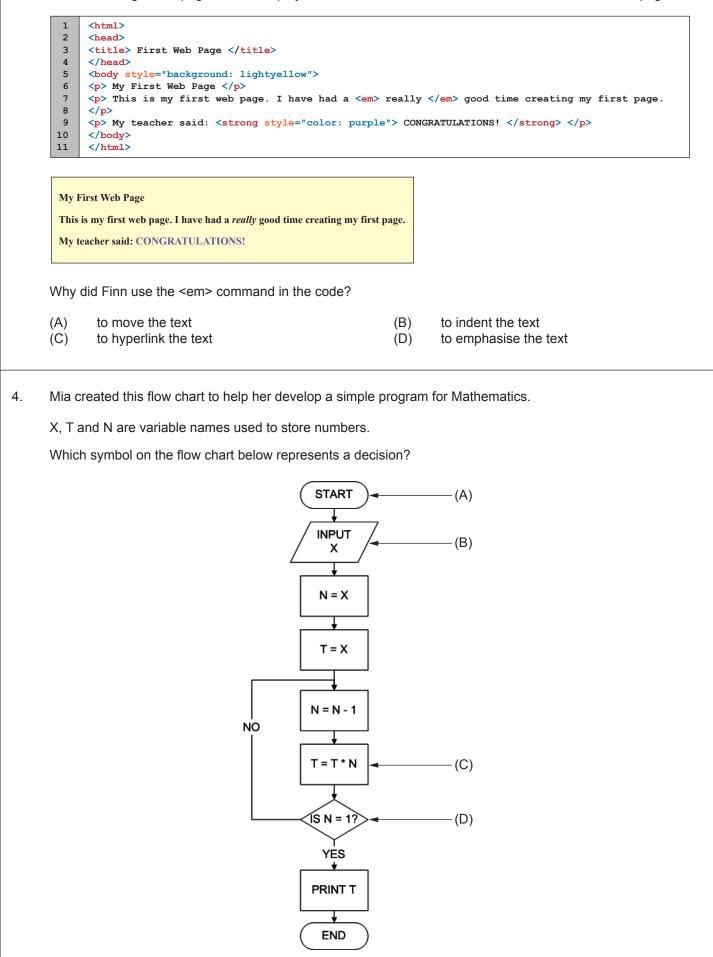


Photo 2

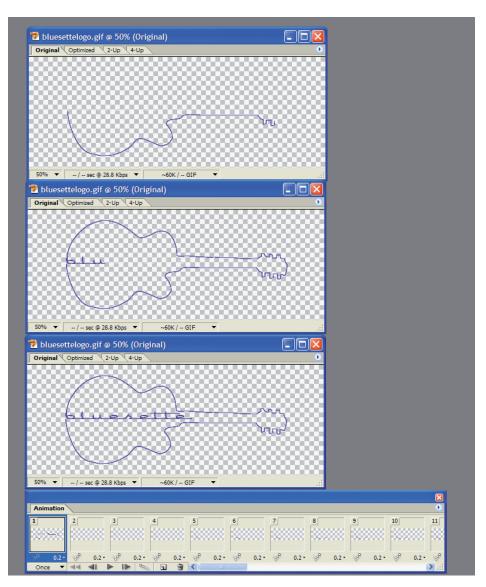
Which setting from the 'Color' menu in Image control should Rani select so that the text can be read over the picture, as shown in Photo 2?

(A) Auto	matic	(B)	Grayscale	(C)	Black & White	(D)	Washout
----------	-------	-----	-----------	-----	---------------	-----	---------

3. Finn is creating a web page for a class project. These screenshots show Finn's source code and web page.



5. Lily created an animation to use as a logo for a website.



Lily formatted the animation with a transparent background to prevent the webpage colour being obscured.

Which part of the animation frame represents the transparent areas?

- (A) all the checked areas
- (B) the outline of the guitar
- (C) the checked areas inside the outline of the guitar
- (D) the checked areas outside the outline of the guitar

END OF PAPER





## HOW TO FILL OUT THIS SHEET:

- Print your details clearly in the boxes provided.
- Make sure you fill in only <u>one</u> oval in each column.
- Rub out all mistakes completely.
- Do not use a coloured pencil or pen.

EXAMPLE 1	EXAMPLE	
FIRST NAME	LAST NAME	FIRST NAME
DEBBIE	BACH	CHAN
000000	0000	0000
©©©©°		
	000	
	je.	ICE /

E	EXAMPLE 2: Chan Ai Beng											
FIRST NAME LAST NAME												
С	Η	Α	Ν	7	Α	Ι		В	Е	Ν	G	7
	0	Ο	0		O	0	۲				0	<u>(</u>
A	A	-	A				A					
B	₿	₿	œ				₿					
-	C	©			©		©			C	$\mathcal{C}$	
	0	6			$\square$	=	D	0	0	C		
(E)					(E)	(E)	Œ	(E)	-			

EXAMPLE 3: Jamal bin Abas														
FIR	ST	NA	M	Ξ						LA	sτ	NA	ME	
J	Α	Μ	Α	L		В	Ι	Ν		Α	В	Α	S	7
	0	Ο	0	Ο	•	Ο	0	C		O	0	Ο	0	
A	•	A	0	A	A	A	A	Q		0	A	۲	A	
B	B	B	B	B	B	0	B	$\boldsymbol{\mathcal{C}}$		B	0	B	œ	
C	C	C	C	C	C	C	C			C	C	C	r	
D		D		D	D	P				D		$( \  \  )$		
Œ	(E)	(E)	(E)	(E)	(F)					E	ᡣ			

#### FIRST NAME to appear on certificate LAST NAME to appear on certificate $\bigcirc$ $\square$ $\bigcirc$ $\bigcirc$ $\mathbf{E} \in \mathbf{E} \in$ $\mathbf{E} \in \mathbf{E} \in \mathbf{E}$ $\begin{array}{c} \mathbf{F} & \mathbf{$ $\mathbf{H}$ \mathbf $(\mathsf{M} \otimes \mathsf{M} \otimes$ P 06 R R R R R R R R R R R R R R R R R RRRR S S S S S $\textcircled$ DATE OF BIRTH STUDENT ID CLASS Are you male or female? O Male Female (optional) (optional) Day Month Year Does anyone in your home usually speak a language other than English? O Yes 0 K 11 (1)(1) (1)(1)1 (1)1 School name: 22 2 22 2 2 2 33 3 33 3 3 3 4 4 44 4 (4)4 4 5 5 55 5 (5) 5 5 5 5 5 (F) P 6 66 66 6 6 GQ Town / suburb: **(6)** 6 7 77 $\bigcirc \bigcirc \bigcirc$ 7 HR 7 $\mathcal{T}$ 7 7 8 8 88 8 8 8 ■ ICA **Toglay** is hat ges Sample Paper & © UNSW Global Pty Limited Postcode: 8 8 8 S

9

(9

99

(9)

#### **TO ANSWER THE QUESTIONS**

#### Example:

Using a computer to type a report is an example of

- (A) emailing.
- (B) a calculation.
- (C) word processing.
- (D) a computer game.

The answer is word processing, so you would fill in the oval C, as shown.





USE A PENCIL Do not use a coloured pencil or pen

#### **START**

1	A	B	C	D
2	A	B	C	D
3	A	B	C	D
4	A	B	C	D
5	A	B	C	D





Your privacy is assured as UNSW Global Pty Limited fully complies with appropriate Australian privacy legislation. Visit www.eaa.unsw.edu.au for more details.



QUESTION	KEY	DESCRIPTION OF SKILL	AREA	LEVEL OF DIFFICULTY
1	А	Identify the correct formula for calculating the total cost	5	Easy
2	D	Understand the use of the 'washout' colour setting	3	Medium
3	D	Understand the result of <em> code when designing websites.</em>	4	Medium
4	D	Identify the symbol for a 'decision' in a flow chart	6	Medium
5	А	Understand the effect of a watermark on an animation cell	3	Hard

#### LEGEND

Area refers to the particular curriculum area or strand assessed by the question.

- 1. General Skills
- 2. Word Processing
- 3. Graphics/Multimedia
- 4. Internet/Email
- 5. Spreadsheets/Databases
- 6. Programming/Scripting

Level of difficulty refers to the expected level of difficulty for the question.							
Easy	more than 70% of candidates will choose the correct option						
Medium	about 50–70% of candidates will choose the correct option						
Medium/Hard	about 30–50% of candidates will choose the correct option						
Hard	less than 30% of candidates will choose the correct option						

### **ACKNOWLEDGMENT**

Copyright in this booklet is owned by UNSW Global Pty Limited, unless otherwise indicated. Every effort has been made to trace and acknowledge copyright. UNSW Global Pty Limited apologises for any accidental infringement and welcomes information to redress the situation.

## THE FOLLOWING YEAR LEVELS SHOULD SIT THIS PAPER:

Australia	Year 9
Brunei	Form 4
Hong Kong	Form 3
Indian Subcontinent <sup>1</sup>	Class 9
Indonesia	Year 10
Malaysia	Form 3
Middle East <sup>2</sup>	Class 9
New Zealand/Pacific <sup>3</sup>	Year 10
Singapore	Secondary 2
Southern Africa⁴	Grade 9

Indian Subcontinent Region: India, Sri Lanka, Nepal, Bhutan and Bangladesh.
Middle East Region: United Arab Emirates, Qatar, Kuwait, Saudi Arabia, Egypt, Bahrain, Oman, Turkey, Lebanon, Tunisia, Morocco, Libya, Algeria and Jordan.
Pacific Region: Vanuatu, Papua New Guinea and Fiji.
Southern Africa Region: South Africa, Botswana, Lesotho, Swaziland, Zimbabwe and Namibia.



© 2017 UNSW Global Pty Limited. Copyright in this document is owned by UNSW Global Pty Limited.

